

Free Product Recovery Equipment Catalog

The Broadest Range of Equipment for Effective Removal of Floating Hydrocarbons and DNAPL

The QED Advantage



QED has been supplying the widest variety of equipment for free product and DNAPL recovery for over 25 years, using its site experience to develop and adapt high-performance products that are reliable and durable. Rather than just offering a single product technology, QED provides a range of solutions to let you match the needs of the site, ranging from active skimmers to in-well separators and passive skimmers, and from total fluids pumps to floating inlets for vacuum extraction systems. All of this equipment is backed by QED's experienced application specialists in the field and at the factory, and supported by an extremely responsive customer service team that is recognized as the industry leader. Proven equipment, expert help with its selection and installation, and support you can count on when you need it – that's the QED advantage!

Selecting Equipment for Contaminant Source Removal

LNAPL and DNAPL cleanup projects aren't all the same, so equipment to remove the contaminant source should be chosen to match project goals and site conditions. For example, fresh gasoline spills are far different than sites contaminated with weathered diesel fuel, and sites with several feet of floating hydrocarbons have different project goals than those with just a thin sheen. That's why QED offers the widest choice in source removal pumping technologies, rather than just a single equipment type.

Put Our Experience to Work for You – Now!

Need experienced guidance selecting the right equipment for your application? Call us at 800-624-2026 or email info@qedenv.com.

Equipment Selection Guidelines

Selecting the best equipment for LNAPL and DNAPL source reduction depends on matching it to the site conditions and project goals. The major factors to consider are:

What are the project goals and

constraints? The starting point for equipment selection is the consideration of factors such as: the importance of pumping LNAPL or DNAPL only, and not water; the expected duration of the project and total volume of LNAPL or DNAPL to be removed; the availability of site labor for service; and the overall budget.

Does everything fit into the well?

Equipment selection depends on well diameter, well depth, depth to water and its fluctuation, and LNAPL or DNAPL layer thickness.

What's being removed? The type of fuel or solvent, its viscosity, density, temperature, age of spill, and the presence of biological growth or debris affect equipment performance.

What LNAPL or DNAPL removal rate is needed? The hydraulic conductivity of the

formation, the LNAPL or DNAPL recovery rate in the wells, and the pumping strategy determine the maximum LNAPL or DNAPL flow rate that will be required.

You can get prompt, expert assistance on equipment selection by calling QED to speak to an experienced applications specialist at

800-624-2026.





Representative Properties of Selected Fluids

Liquid	Specific Gravity		Viscosity			
SAE 30W oil	.8894 g/cm ³	60°F (15.6°C)	9.6-12.9 cSt	210°F (98.9°C)		
SAE 85W oil	.8894 g/cm ³	60°F (15.6°C)	11.0 cSt min	210 (98.9°C)		
SAE 90W oil	.8894 g/cm ³	60°F (15.6°C)	14.0-25 cSt min	210 (98.9°C)	(1)	
Benzene	.899 g/cm ³	32°F (0°C)	1.0 cSt	32°F (0°C)		
Denzene	.885 g/cm ³	60°F (15.6°C)	.744 cSt	68°F (20°C)		
Corn Oil	.924 g/cm ³	60°F (15.6°C)	28.7 cSt	130°F (54.4°C)	1 the	
	.52 + g/ cm	001 (13.0 0)	8.6 cSt	212°F (100°C)	The second s	
Creosote	1.04-1.10 g/cm ³	60°F (15.6°C)	0.0 000	60°F (15.6°C)	water	30 weight o
01003010	1.04 1.10 g/ cm	001 (15.0 0)		130°F (54.4°C)	1.13 cSt	9.6-12.9 cs
Crude Oil 40	.825 g/cm ³	60°F (15.6°C)	9.7 cSt	60°F (15.6°C)	and supering the	
Diesel fuel 2D	.8295 g/cm ³	60°F (15.6°C)	2.0-6.0 cSt	100°F (37.8°C)		
	102 100 8/ 011	50 1 (15.0 0)	1.0-3.97 cSt	130°F (54.4°C)		
Diesel fuel 5D	.8295 g/cm ³	60°F (15.6°C)	86.6 cSt max			
	102 190 8/ 011	001 (10.0 0)	35.2 cSt max			
Fuel Oil #2	.8295 g/cm ³	60°F (15.6°C)	3.0-7.4 cSt	70°F (21.1°C)		
	102 100 8/ 0111	001 (10.0 0)	2.11-4.28 cSt	100°F (37.8°C)		
Fuel Oil #3	.8295 g/cm ³	60°F (15.6°C)	2.69-5.84 cSt	70°F (21.1°C)		
	10 2 10 0 8/ om	. (2010 0)	2.06-3.97 cSt	100°F (37.8°C)		
Fuel Oil #6	.8295 g/cm ³	60°F (15.6°C)	97.4-660 cSt	122°F (50°C)		
	102100 8/ 0111		37.5-172 cSt	160°F (71.1°C)	4	
Gasoline	.72 g/cm ³	60°F (15.6°C)	.64 cSt	60°F (15.6°C)	90 weight oil	honey
Honey	0, -		73.6 cSt	100°F (37.8°C)	12-14 cSt	73.6 cSt
Cutting Oil			40.0-46 cSt	100°F (37.8°C)		
U			23.0-26 cSt	130°F (54.4°C)		
Kerosene	.7882 g/cm ³	60°F (15.6°C)	2.71 cSt	68°F (20°C)		
Jet Fuel	.82 g/cm ³	60°F (15.6°C)	7.9 cSt	-30°F (-34.4°C)		
Molasses	1.40-1.46 g/cm ³	60°F (15.6°C)	281-5070 cSt	100°F (37.8°C)		
Naphthalene	1.145 g/cm ³	68°F (20°C)	.9 cSt	176°F (80°C)		
Olive Oil	.9192 g/cm ³	60°F (15.6°C)	43.2 cSt	100°F (37.8°C)		
			24.1 cSt	130°F (54.4°C)		80.00
Pine Tar	1.06 g/cm ³	60°F (15.6°C)	559 cSt	100°F (37.8°C)		
Turpentine	.8687 g/cm ³	60°F (15.6°C)	86.6-95.2 cSt	100°F (37.8°C)		6 ANN
Fresh Water	1.0 g/cm ³	60°F (15.6°C)	1.13 cSt	60°F (15.6°C)		
			.55 cSt	130°F (54.4°C)	toothpaste	grease
Whale Oil	.925 g/cm ³	60°F (15.6°C)	35.0-39.6 cSt	100°F (37.8°C)	3,300 cSt	10,000 cSt
			19.9-23.4 cSt	130°F (54.4°C)		a solution

Based on material from the Hydraulic Institute with additions by Ingersoll-Rand cSt = Centistokes



Characterize Your Specific Site

The QED Test Kit enables you to measure the density and viscosity of your actual floating hydrocarbon layer. This FREE, do-it-yourself kit comes complete with simple, illustrated instructions. Once you have recorded the results of your hydrocarbon test, QED application specialists will be able to provide expert technical assistance in system design and specification.



Table of Contents

Free Product Recovery (LNAPL)

AutoGenie[™] and Programmable Genie[®] Genie® Skimmers - Overview 4-7 2" AutoGenie SPG2 8-9 4" AutoGenie SPG4 10-11 4" AutoGenie SOS®4 12-13 2" Programmable SPG2 14-15 4" Programmable SPG4 16-17 4" Programmable SOS[®]4 18-19 **SOS®** Passive Skimmers SOS[®] Passive Skimmers 20-21 AutoSkimmer[™] System AutoSkimmer™ 22-23

Sinking Product Recovery (DNAPL)

Pulse Pump [®]	24	1-25
Eliminator™	26	5-27

Total Fluids Removal Systems

AutoPump[®]

Vapor Extraction Systems

AutoTracker[™] Floating Inlet ______ 30-31

Accessories

Controllers	32-33
Well Caps	34
Hose and Tubing	35
Yellow Jacket Interface Meter	36
Application Data Sheet	39

3

28-29

Genie[®] Skimmers

SOS Inlet

SPG Inlet

AutoGenies

4

SOS Inlet

SPG Inlet

Programmable

Genies

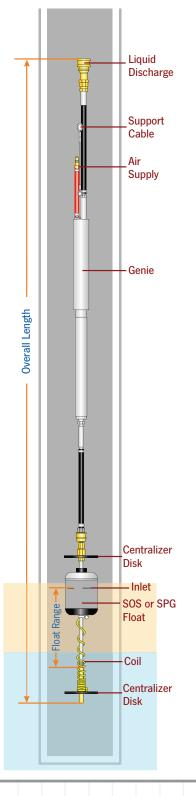
Overview

Genie[®] skimmers are safe, reliable and complete systems for removing floating LNAPL layers from wells. The SPG and SOS[®] AutoGenie[™] and Programmable Genie[®] skimmers are air-operated selective LNAPL removal systems with a high suction pump and a floating inlet designed to follow the LNAPL layer as the ground water level fluctuates. The SPG version uses a specific gravity float and the SOS version uses a hydrophobic screen to avoid taking in water. All Genie skimmer systems pump the LNAPL using a special bladder pump with high suction capability, positioned above the floating inlet section of the system. The use of a bladder pump eliminates air contact with the LNAPL fluids, minimizing emulsification and eliminating VOC emissions. The AutoGenie uses an integral pneumatic timer to control the pump fill and discharge times. The Programmable Genie uses an electronic controller mounted outside the well to allow adjustment of pump cycles and off times. A complete line of matched accessories is available to help with installation and performance, including in-well tubing and hose, well caps, LNAPL collection tank full shutoffs and other items.

Advantages

- 1 Specialized bladder pump is extremely durable, provides high suction to maintain flow and eliminates contact of drive air with pumped fluid.
- 2. Choice of two types of selective floating inlets.
- 3. Choice of Continuous Automatic or Programmable cycling.
- 4. Available in several different lengths and diameters to accommodate specific well conditions.
- 5. Low air consumption.

Genie[®] Skimmers



Model Overview Chart

Maximum LNAPL	Float Travel	Overall	Maximum LNAPL	Surface Control
Recovery Rate*	Ranges	Lengths	Viscosity	Required
AutoGenie SPG2 - 2	U	Longuis	Tisosity	Nequilea
160 gpd	15 in., 24 in., 45 in.,	95 in. to 130 in.	1000 centistokes	No
(605 Lpd)	(38 cm, 61 cm, 114 cm)	(241 cm to 330 cm)		
320 gpd	15 in., 24 in., 45 in.,	118 in. to 153 in.	1000 centistokes	No
(1,211 Lpd)	(38 cm, 61 cm, 114 cm)	(300 cm to 389 cm)		
AutoGenie SPG4 - 4	1 in. wells			
160 gpd	24 in., 45 in., 60 in.,	109 in. to 145 in.	1000 centistokes	No
(605 Lpd)	(61 cm, 114 cm, 152 cm)	(277 cm to 368 cm)		
320 gpd	24 in., 45 in., 60 in.,	133 in. to 169 in.	1000 centistokes	No
(1,211 Lpd)	(61 cm, 114 cm, 152 cm)	(338 cm to 429 cm)		
AutoGenie SOS4 - 4				
160 gpd	12 in., 24 in., 48 in.,	90 in. to 129 in.	200 centistokes	No
(605 Lpd)	(30 cm, 61 cm, 122 cm)	(229 cm to 328 cm)		
320 gpd	12 in., 24 in., 48 in.,	115 in. to 153 in.	200 centistokes	No
(1,211 Lpd)	(30 cm, 61 cm, 122 cm)	(292 cm to 389 cm)		
•	nie SPG2 - 2 in. wells			
160 gpd	15 in., 24 in., 45 in.,	84 in. to 119 in.	1000 centistokes	Yes
(605 Lpd)	(38 cm, 61 cm, 114 cm)	(213 cm to 302 cm)		
320 gpd	15 in., 24 in., 45 in.,	108 in. to 144 in.	1000 centistokes	Yes
(1,211 Lpd)	(38 cm, 61 cm, 114 cm)	(274 cm to 366 cm)		
	nie SPG4 - 4 in. wells			
160 gpd	24 in., 45 in., 60 in.,	99 in. to 136 in.	1000 centistokes	Yes
(605 Lpd)	(61 cm, 114 cm, 152 cm)	(251 cm to 345 cm)		
320 gpd	24 in., 45 in., 60 in.,	123 in. to 160 in.	1000 centistokes	Yes
(1,211 Lpd)	(61 cm, 114 cm, 152 cm)	(312 cm to 406 cm)		
•	nie SOS4 - 4 in. wells			
160 gpd	12 in., 24 in., 48 in.,	80 in. to 119 in.	200 centistokes	Yes
(605 Lpd)	(30 cm, 61 cm, 122 cm)	(203 cm to 302 cm)	000	
320 gpd	12 in., 24 in., 48 in.,	105 in. to 143 in.	200 centistokes	Yes
(1,211 Lpd)	(30 cm, 61 cm, 122 cm)	(267 cm to 363 cm)		

* gpd = gallons per day, Lpd = liters per day

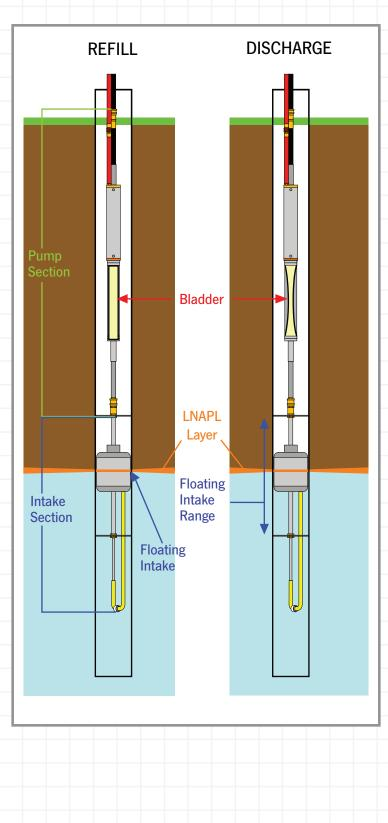


Characterize Your Specific Site

The QED Test Kit enables you to measure the density and viscosity of your actual floating hydrocarbon layer. This FREE, do-it-yourself kit comes complete with simple, illustrated instructions. Once you have

recorded the results of your hydrocarbon test, QED application specialists will be able to provide expert technical assistance in system design and specification.

AutoGenie[™] and Programmable Genie[®]



How It Works

All Genie[®] Systems

The free product enters the skimmer system through the floating inlet, flows down through a flexible tube, then is pulled upward by the pump's suction action during the fill cycle.

During the discharge cycle, the bladder is squeezed by the compressed air and the LNAPL is pumped to the collection system at the ground surface. Then, during the fill cycle the compressed air around the bladder is exhausted again and the specialized, high- rebound bladder expands, resuming its original shape. This pulls fluid into the bladder through the check valve at the bottom of the pump.

C100M Pump Controller

The C100M Digital Controller offers easy and flexible control of skimmer system operation in a compact, solar and AC-powered unit. Touch-pad control and



digital display simplify its programming. Programmable Genies[®] utilize the C100M Controller which allows the user to not only control the pump fill/discharge cycles, but also to set OFF periods to match the LNAPL pumping rates to the recovery rates of the well. The C100M includes an AC power supply for locations where solar power is either not available or insufficient to support high rate pump operation. In solar-powered mode, the C100M is rated intrinsically safe. See page 40 or consult the factory for more detailed information on the C100M.



AutoGenie[™] and Programmable Genie[®]

SPG Inlet

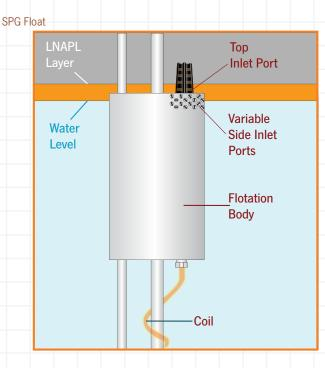
The SPG (specific gravity) inlet uses a float with a controlled specific gravity that causes it to float on water but not in the free product. The SPG float has its fluid top inlet port positioned near the top so that it is always above water. If the LNAPL layer gets too thin, the SPG inlet will also be above the LNAPL layer and cease recovery of hydrocarbons until more enters the well. To accommodate a range of final LNAPL layer thickness, the SPG float has multiple, variable inlet ports that can be opened or plugged in the field to adjust the effective level of the inlet port.

Note: The SPG inlet is designed to recover thin, as well as thicker, more viscous hydrocarbons.

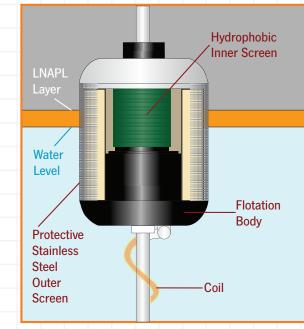
SOS[®] Inlet

The SOS (selective oil skimmer) inlet uses a float with an inlet port inside a hydrophobic screen. The hydrophobic screen avoids taking in water, even if the float occasionally sticks or drags as the liquid level fluctuates. While this is a distinct advantage of the SOS inlet over the SPG type, the SOS inlet screen is more subject to plugging due to potential debris or "biogrowth" present in the well. The SOS inlet is best used for less viscous hydrocarbons, as shown in the specification charts.

Note: The SOS inlet is designed to recover thin, less viscous hydrocarbons.



SOS Float



2" SPG2 AutoGenie™

2" SPG2 AutoGenie™ Skimmer

The 2" SPG2 AutoGenie[™] is a safe, reliable and complete system designed to remove free product from 2" or larger wells. The 2" SPG2 AutoGenie system consists of an air-powered pumping unit with a floating inlet that tracks changes in the water level. The SPG float uses specific gravity to avoid water intake, and includes multiple inlet hole positions to allow fine-tuning of the inlet level as the floating layer thickness is reduced. The special Genie bladder pump with high suction capacity delivers proven reliability and durability. The AutoGenie uses an integral pneumatic timer to control the bladder pump fill and discharge times. A complete line of accessories is available, including in-well tubing, well caps, LNAPL collection tank full shutoffs, and other items.

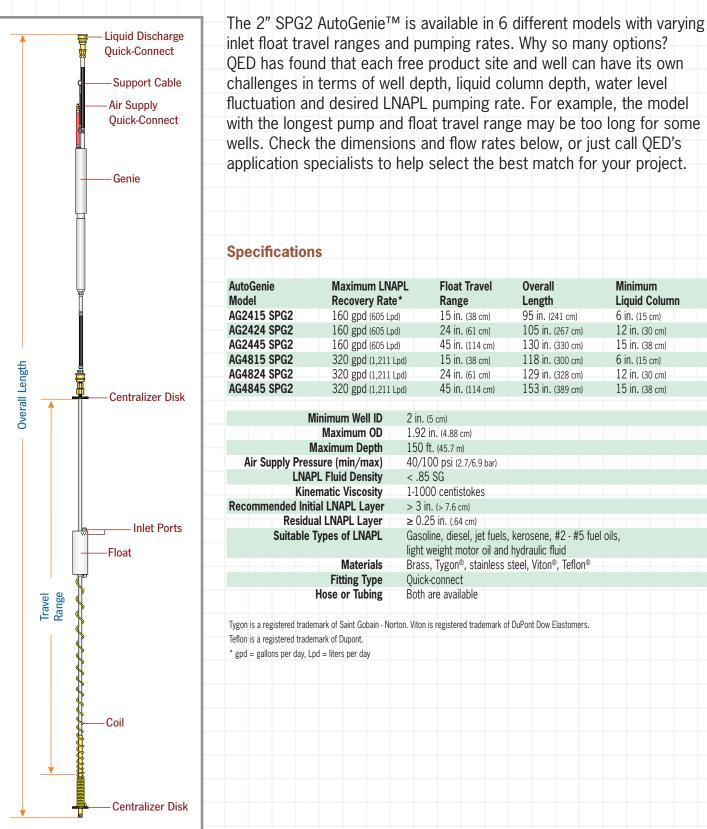
Warranty

SPG2 AutoGenies are warranted for one (1) year.

- 1. Specialized bladder pump is extremely durable, provides high suction to maintain flow, and eliminates contact of drive air with pumped fluid.
- 2. Continuous, automatic operation that is 100% air powered.
- 3. Available in a range of flow rates and float travel ranges to best fit site needs.
- 4. Low air consumption.



2" SPG2 AutoGenie™



4" SPG4 AutoGenie[™]

4" SPG4 AutoGenie[™] Skimmers

The 4" SPG4 AutoGenie[™] is a safe, reliable and complete system for removing free product layers from wells. The 4" SPG4 AutoGenie system consists of an air-powered pumping unit with a floating inlet that tracks changes in the water level. The SPG float uses specific gravity to avoid water intake and includes multiple inlet hole positions to allow fine-tuning of the inlet level as the floating layer thickness is reduced. The special Genie bladder pump with high suction capacity delivers proven reliability and durability. The AutoGenie uses an integral pneumatic timer to control the bladder pump fill and discharge times. A complete line of matched accessories is available to help installation and performance, including in-well tubing, well caps, LNAPL collection tank full shutoffs and other items.

Warranty

SPG4 AutoGenies are warranted for one (1) year.

- 1. Specialized bladder pump is extremely durable, provides high suction to maintain flow, and eliminate contact of drive air with pumped fluid.
- 2. Continuous, automatic operation that is 100% air powered.
- 3. Available in a range of flow rates and float travel ranges.
- 4. Low air consumption.





4" SPG4 AutoGenie™



The 4" SPG4 AutoGenie[™] is available in 8 different models with varying inlet float travel ranges and pumping rates. Why so many options? QED has found that each free product site and well can have its own challenges in terms of well depth, liquid column depth, water level fluctuation and desired LNAPL pumping rate. For example, the model with the longest pump and float travel range may be too long for some wells. Check the dimensions and flow rates below, or just call QED to help select the best match for your project.

Specifications

AutoGenie Model	Maximum LNAPL Recovery Rate*	Float Travel Range	Overall Length	Minimum Liguid Columr
AG2424L SPG4	160 gpd (605 Lpd)	24 in. (61 cm)	124 in. (315 cm)	31 in. (79 cm)
AG2424C SPG4	160 gpd (605 Lpd)	24 in. (61 cm)	109 in. (277 cm)	15 in. (38 cm)
AG2445 SPG4	160 gpd (605 Lpd)	45 in. (114 cm)	129 in. (329 cm)	15 in. (38 cm)
AG2460 SPG4	160 gpd (605 Lpd)	60 in. (114 cm)	145 in. (368 cm)	16 in. (41 cm)
AG4824L SPG4	320 gpd (1,211 Lpd)	24 in. (61 cm)	145 in. (376 cm)	31 in. (79 cm)
AG4824C SPG4	320 gpd (1,211 Lpd)	24 in. (61 cm)	133 in. (338 cm)	15 in. (38 cm)
AG4845 SPG4	320 gpd (1,211 Lpd)	45 in. (114 cm)	153 in. (338 cm)	15 in. (38 cm)
AG4860 SPG4	320 gpd (1,211 Lpd)	60 in. (114 cm)	169 in. (429 cm)	16 in. (41 cm)
A01000 31 01	520 gpu (1,211 Lpu)	00 III. (152 CIII)	105 111. (429 011)	10 m. (41 cm)
м	inimum Well ID 4 ir	I. (10 cm)		
		9 in. (9.63 cm)		
М) ft. (45.7 m)		
Air Supply Press		/100 psi (2.7/6.9 bar)		
		85 SG		
		000 centistokes		
Recommended Initia		in. (> 7.6 cm)		
		.25 in. (.64 cm)		
			kerosene, #2 - #5 fuel o	nils
eutable i		t weight motor oil and		,,
		ss, Tygon [®] , stainless s		
		ck-connect		
	0 11 (h are available		
Tygon is a registered traden	nark of Saint Gobain - Norton. Vite	on is registered trademark of	DuPont Dow Elastomers.	
Teflon is a registered tradem	nark of Dupont.			
* gpd = gallons per day, Lp	d = liters per day			

4" SOS[®]4 AutoGenie[™]

4" SOS[®]4 AutoGenie[™] Skimmers

The 4" SOS®4 AutoGenie[™] is a safe, reliable and complete system for removing free product layers from wells. The 4" SOS4 AutoGenie system consists of an air-powered pumping unit with a floating inlet that tracks changes in the water level. The SOS inlet uses a hydrophobic screen to avoid taking in water. The special Genie bladder pump with high suction capacity delivers proven reliability and durability. The AutoGenie uses an integral pneumatic timer to control the bladder pump fill and discharge times. A complete line of matched accessories is available to help installation and performance, including in-well tubing, well caps, LNAPL collection tank full shutoffs and other items.

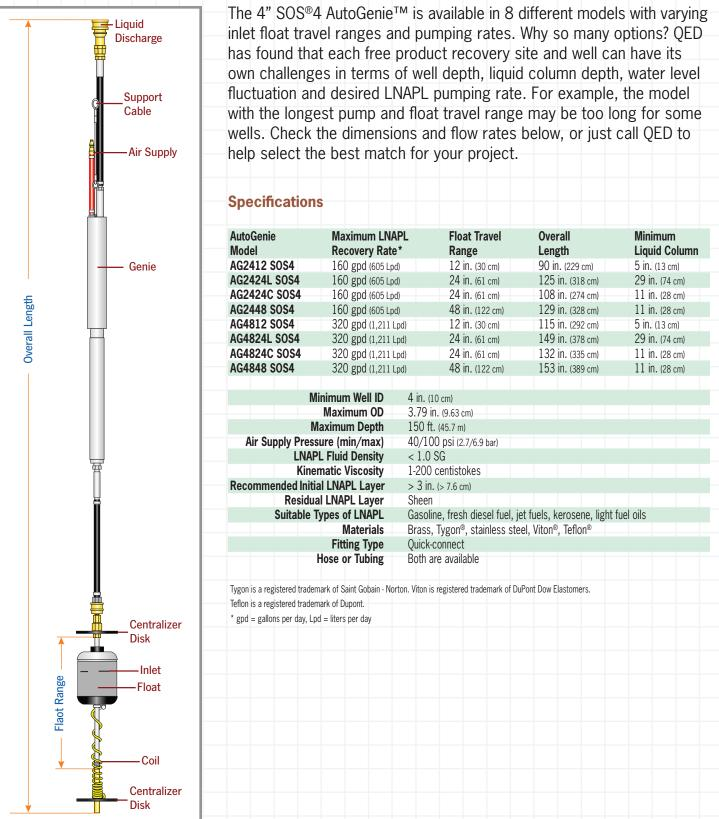
Warranty

SOS4 AutoGenies are warranted for one (1) year.

- 1. Specialized bladder pump is extremely durable, provides high suction to maintain flow, and eliminates contact of drive air with pumped fluid.
- 2. Continuous, automatic operation that is 100% air powered.
- 3. Available in a range of flow rates and float travel ranges.
- 4. Low air consumption.



4" SOS[®]4 AutoGenie[™]



2" SPG2 Programmable Genie®



2" SPG Programmable Genie® Skimmer

The 2" SPG2 Programmable Genie[®] is a safe, reliable and complete system for removing free product from wells. The 2" SPG2 Programmable Genie system consists of an air-powered pumping unit with a floating inlet that tracks the changes in the water level. The SPG float uses specific gravity to avoid water intake and includes multiple inlet hole positions to allow fine-tuning of the inlet level as the floating layer thickness is reduced. The special Genie bladder pump with high suction capacity delivers proven reliability and durability. The 2" SPG2 Programmable Genie utilizes the C100M Controller which allows the user to not only control the pump fill/discharge cycles, but also to set OFF periods to match the LNAPL pumping rate to the LNAPL recovery rate of the well. A complete line of matched accessories is available to help installation and performance, including in-well tubing, well caps, on/off timers, LNAPL collection tank-full shutoffs and other items. The 2" SPG2 Programmable Genie is available in 6 different models with varying inlet float travel ranges and pumping rates. Why so many options? QED has found that each LNAPL site well can have its own challenges in terms of well depth, water level fluctuation and desired LNAPL pumping rate. For example, the model with the longest pump and float travel range may be too long for some wells. Check the dimensions and flow rates below, or just call QED to help select the best match for your project.

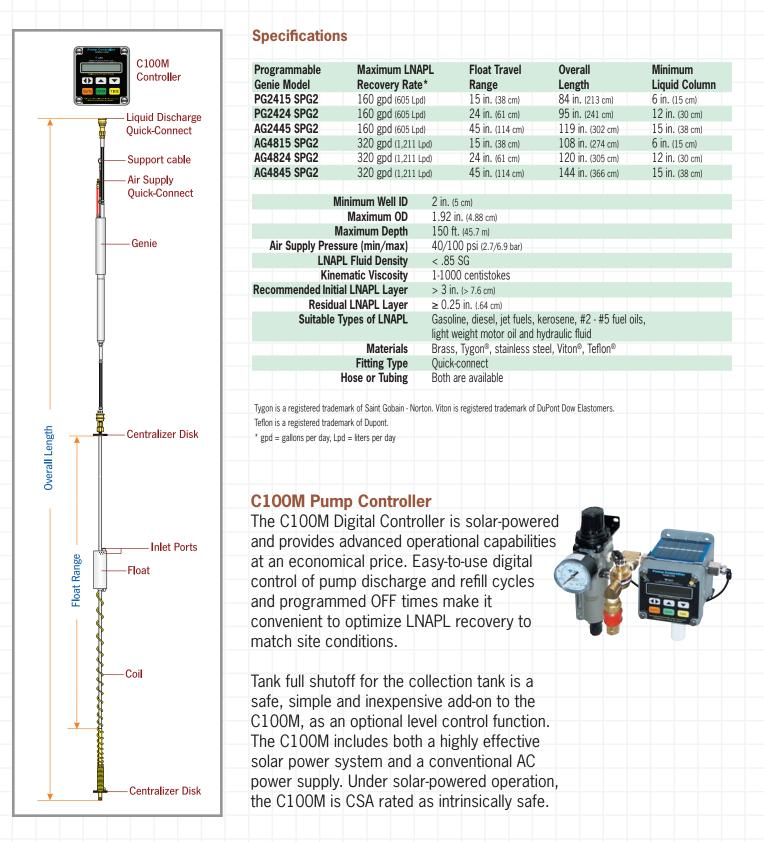
Warranty

SPG2 Programmable Genies are warranted for one (1) year.

- 1. Specialized bladder pump is extremely durable, provides high suction to maintain flow, and eliminates contact of drive air with pumped fluid.
- 2. Easy-to-use digital control of pump discharge and refill cycles.
- 3. Available in a range of flow rates and float travel ranges.
- 4. Low air consumption.



2" SPG2 Programmable Genie®



4" SPG4 Programmable Genie®

C100M Controller

4" SPG Programmable Genie® Skimmer

The 4" SPG4 Programmable Genie[®] is a safe, reliable and complete system for removing free product from wells. The 4" SPG4 Programmable Genie system consists of an air-powered pumping unit with a floating inlet that tracks changes in the water level. The SPG float uses specific gravity to avoid water intake, and includes multiple inlet hole positions to allow fine-tuning of the inlet level as the floating layer thickness is reduced. The special Genie bladder pump with high suction capacity delivers proven reliability and durability. The 4" SPG4 utilizes the C100M Controller which allows the user to not only control the pump fill/discharge cycles but also to set OFF periods to match the LNAPL pumping rate to the LNAPL recovery rate of the well. A complete line of matched accessories is available to help installation and performance, including in-well tubing, well caps, LNAPL collection tank full shutoffs and other items.

Warranty

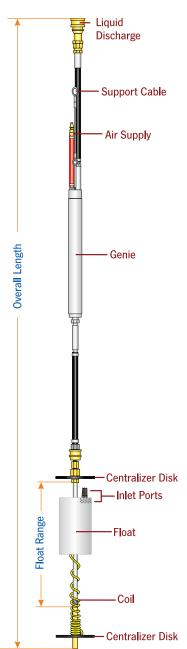
SPG4 Programmable Genies are warranted for one (1) year.

- 1. Specialized bladder pump is extremely durable, provides high suction to maintain flow, and eliminates contact of drive air with pumped fluid.
- 2. Easy-to-use digital control of pump discharge and refill cycles.
- 3. Available in a range of flow rates and float travel ranges.
- 4. Low air consumption.



4" SPG4 Programmable Genie®





Specifications

Programmable Genie Model	Maximum LNAPL Recovery Rate*	Float Travel Range	Overall Length	Minimum Liquid Column
PG2424L SPG4	160 gpd (605 Lpd)	24 in. (61 cm)	114 in. (290 cm)	31 in. (79 cm)
PG2424C SPG4	160 gpd (605 Lpd)	24 in. (61 cm)	99 in. (251 cm)	15 in. (38 cm)
PG2445 SPG4	160 gpd (605 Lpd)	45 in. (114 cm)	119 in. (302 cm)	15 in. (38 cm)
PG2460 SPG4	160 gpd (605 Lpd)	60 in. (152 cm)	136 in. (345 cm)	16 in. (41 cm)
PG4824L SPG4	320 gpd (1,211 Lpd)	24 in. (61 cm)	139 in. (353 cm)	31 in. (79 cm)
PG4824C SPG4	320 gpd (1,211 Lpd)	24 in. (61 cm)	123 in. (312 cm)	15 in. (38 cm)
PG4845 SPG4	320 gpd (1,211 Lpd)	45 in. (114 cm)	143 in. (363 cm)	15 in. (38 cm)
PG4860 SPG4	320 gpd (1,211 Lpd)	60 in. (152 cm)	160 in. (406 cm)	16 in. (41 cm)
M	nimum Well ID 4 in.	(10 cm)		
		in. (9.63 cm)		
м		ft. (45.7 m)		
Air Supply Press		00 psi (2.7/6.9 bar)		
	L Fluid Density < .85			
Kiner	natic Viscosity 1-100	00 centistokes		
Recommended Initia	I LNAPL Layer > 3 in	n. (> 7.6 cm)		
Residua	I LNAPL Layer ≥ 0.2	25 in. (.64 cm)		
Suitable T	light	weight motor oil and hy		
		s, Tygon [®] , stainless ste	el, Viton [®] , Teflon [®]	
		-connect		
ł	lose or Tubing Both	are available		
T	auly of Coint Colorin Novton Viton			

Tygon is a registered trademark of Saint Gobain - Norton. Viton is registered trademark of DuPont Dow Elastomers. Teflon is a registered trademark of Dupont.

* gpd = gallons per day, Lpd = liters per day

C100M Pump Controller

The C100M Digital Controller is solar-powered and provides advanced operational capabilities at an economical price. Easy-to-use digital control of pump discharge and refill cycles and programmed OFF times make it convenient to optimize LNAPL recovery to match site conditions.

Tank full shutoff for the collection tank is a safe, simple and inexpensive add-on to the C100M, as an optional level control function. The C100M includes both a highly effective solar power system and a conventional AC power supply. Under solar-powered operation, the C100M is CSA rated as intrinsically safe.



4" SOS[®]4 Programmable Genie[®]

C100M Controller

4" SOS[®] Programmable Genie[®] Skimmer

The 4" SOS®4 Programmable Genie® is a safe, reliable and complete system for removing free product from wells. The 4" SOS4 Programmable Genie system consists of an air-operated pumping unit with a floating inlet that tracks the changes in the water level. The SOS inlet uses a hydrophobic screen to avoid taking in water. The special Genie bladder pump with high suction capacity delivers proven reliability and durability. The 4" SOS4 Programmable Genie utilizes the C100M Controller which allows the user to not only control the pump fill/discharge cycles, but also to set OFF periods to match the LNAPL pumping rate to the LNAPL recovery rate of the well. A complete line of matched accessories is available to help installation and performance, including in-well tubing, well caps, LNAPL collection tank full shutoffs and other items.

Warranty

SOS4 Programmable Genies are warranted for one (1) year.

- 1. Specialized bladder pump is extremely durable, provides high suction to maintain flow, and eliminate contact of drive air with pumped fluid.
- 2. Easy-to-use digital control of pump discharge and refill cycles.
- 3. Available in a range of flow rates and float travel ranges.
- 4. Low air consumption.



4" SOS[®]4 Programmable Genie[®]



Overall Length

Float Range

Support Cable

Air Supply

Genie

Centralizer Disk

Inlet

Coil

Centralizer Disk

SOS Float

Specifications

Programmable	Maximum LNAPL	_	Overall	Minimum
Genie Model	Recovery Rate*	Range	Length	Liquid Colum
PG2412 SOS4	160 gpd (605 Lpd)	12 in. (30 cm)	80 in. (203 cm)	5 in. (13 cm)
PG2424L SOS4	160 gpd (605 Lpd)	24 in. (61 cm)	115 in. (292 cm)	29 in. (74 cm)
PG2424C SOS4	160 gpd (605 Lpd)	24 in. (61 cm)	98 in. (249 cm)	11 in. (28 cm)
PG2448 SOS4	160 gpd (605 Lpd)	48 in. (122 cm)	119 in. (302 cm)	11 in. (28 cm)
PG4812 SOS4	320 gpd (1,211 Lpd)	12 in. (30 cm)	105 in. (267 cm)	5 in. (13 cm)
PG4824L SOS4	320 gpd (1,211 Lpd)		139 in. (353 cm)	29 in. (74 cm)
PG4824C SOS4	320 gpd (1,211 Lpd)		122 in. (310 cm)	11 in. (28 cm)
PG4848 SOS4	320 gpd (1,211 Lpd)	48 in. (122 cm)	143 in. (363 cm)	11 in. (28 cm)
М	inimum Well ID 4	in. (10 cm)		
	Maximum OD 3	.79 in. (9.63 cm)		
M		50 ft. (45.7 m)		
Air Supply Press	sure (min/max) 4	0/100 psi (2.7/6.9 bar)		
		: 1.0 SG		
Kine	matic Viscosity 1	-200 centistokes		
Recommended Initia		• 3 in. (> 7.6 cm)		
		heen		
		asoline, fresh diesel fuel,	jet fuels, kerosene, light	t fuel oils
		rass, Tygon®, stainless st		
		Juick-connect	, , , ,	
	0.71- 0			

Both are available

Tygon is a registered trademark of Saint Gobain - Norton. Viton is registered trademark of DuPont Dow Elastomers. Teflon is a registered trademark of Dupont.

* gpd = gallons per day, Lpd = liters per day

C100M Pump Controller

Hose or Tubing

The C100M Digital Controller is solar-powered and provides advanced operational capabilities at an economical price. Easy-to-use digital control of pump discharge and refill cycles and programmed OFF times make it convenient to optimize LNAPL recovery to match site conditions.

Tank full shutoff for the collection tank is a safe, simple and inexpensive add-on to the C100M, as an optional level control function. The C100M includes both a highly effective solar power system and a conventional AC power supply. Under solar-powered operation, the C100M is CSA rated as intrinsically safe.



SOS® Passive Skimmers

For Low Recovery Wells

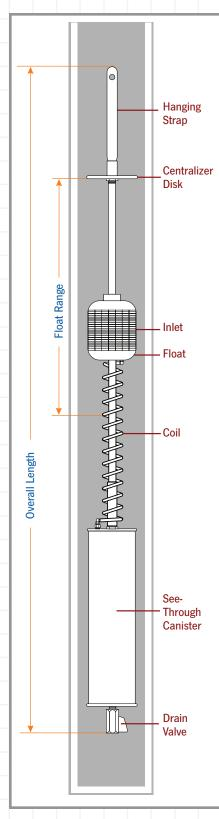
The QED family of Passive Skimmers has been designed for free product recovery applications in sites where active pumping systems are not applicable due to existing conditions or extreme low permeability formations. The floating intake head follows the groundwater fluctuations in the recovery well, allowing only the free-floating phase (LNAPL) to be captured, without taking water, and stored in the built-in reservoir for further manual transfer to a tank.

Passive Skimmers are available for $2^{"}$ (50 mm) and $4^{"}$ (100 mm) extraction wells, with different reservoir capacities.

- 1. Simple systems for extreme low recovery applications.
- 2. Inexpensive option if active system is not practical.



SOS® Passive Skimmers



Specifications

Model No.	2 in. SOS 301079	2 in. SOS 301080	4 in. SOS 301032	4 in. SOS 301033
Canister Volume	20 oz. (600 cc)	30 oz. (900 cc)	101 oz. (3,000 cc)	203 oz. (6,000 cc)
Well Diameter	2 in. (5 cm)	2 in. (5 cm)	4 in. (10 cm)	4 in. (10 cm))
Float Travel Range	12 in. (30 cm)	12 in. (30 cm)	18 in. (46 cm)	18 in. (46 cm)
Overall Length	65 in. (165 cm)	76.5 in. (194 cm)	69.5 in. (177 cm)	85.5 in. (217 cm)
Maximum Fluid	38.5 in. (98 cm)	50.5 in. (128 cm)	37 in. (95 cm)	59 in. (137 cm)
Depth Required		1.0.00		
	L Fluid Density	< 1.0 SG		
	matic Viscosity 2 50 °F (10 °C)	200 centistokes		
Recommended Initia		> .25 in. (> .64 cm)		
	al LNAPL Layer	Sheen		
	ypes of LNAPL	Gasoline, jet fuel		
	Materials	Stainless steel, Viton [®] , PV	/C, brass, closed cell foan	n.
Viton is registered trademar	k of DuPont Dow Elastomer	S.		
Viton is registered trademar	k of DuPont Dow Elastomer	S.		
Viton is registered trademar	k of DuPont Dow Elastomer	Characterize Yo	our Specific Site	
Viton is registered trademar	k of DuPont Dow Elastomer	Characterize Yo The QED Test Kit and viscosity of y	enables you to mea our actual floating l	hydrocarbon
Viton is registered trademar	k of DuPont Dow Elastomer	Characterize Yo The QED Test Kit and viscosity of y layer. This FREE,	enables you to mea	hydrocarbon mes complete
recorded the res	sults of your hyd	Characterize Yo The QED Test Kit and viscosity of y layer. This FREE,	enables you to mea our actual floating do-it-yourself kit co rated instructions. (application special	hydrocarbon mes complete Once you have lists will be able

AutoSkimmer[™] Pump System

For High Recovery Wells.

The AutoSkimmer[™] Pump System automatically recovers free product and pumps on demand when the pump is filled, combining the industry-leading AutoPump[®] with the rugged SPG floating inlet. The system can then be switched to higher flow, total fluids pumping by removing the floating inlet. When site conditions call for this approach, nothing beats the AutoPump/SPG inlet combination; both of these technologies have been proven in the field for many years around the world. The AutoPump mechanism means that the pump cycles only when it is filled with LNAPL, reducing air consumption without adding any additional controls or sensors. The SPG inlet includes selectable side inlet ports for versatility in fine-tuning LNAPL intake when the floating layer is reduced in thickness.

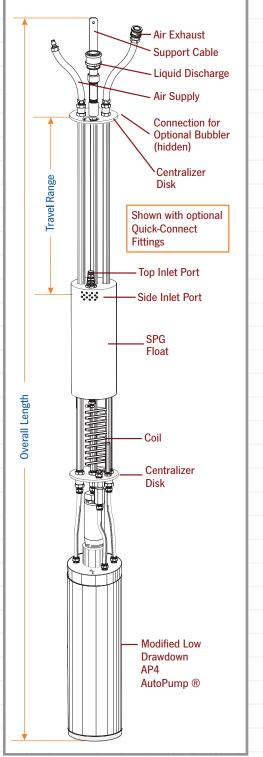
Warranty

AutoSkimmers are warranted for one (1) year.

- 1. Unique design allows pump to cycle only when it is completely full of fluid.
- 2. Versatile design allows floating inlet removal for conversion to total fluids pumping after the LNAPL is largely eliminated.
- 3. Air-powered, intrinsically safe.
- 4. Built-in ON/OFF control with internal float.
- 5. Proven reliability and durability.



AutoSkimmer[™] Pump System



Specifications

AutoSkimmer Model	Short AP4-SPG4 (301243)
*Maximum LNAPL Recovery Rate	320 gpd (1,211 Lpd)
Float Travel Range	16 in. (41 cm)
Overall Length	78 in. (198 cm)
Minimum Liquid Column	52 in. (132 cm)
Pressure Range	5-120 psi (0.4-8.5 kg/cm²)
High Pressure Option	5-120 psi (0.4-8.5 kg/cm ²)
Minimum Well ID	4 in. (10 cm)
Maximum OD	3.5 in. (8.9 cm)
Maximum Depth	200 ft. (60.9 m)
LNAPL Fluid Density	< .85 SG
Kinematic Viscosity	1-1000 centistokes
Recommended Initial LNAPL Layer	> 3 in. (> 7.6 cm)
Residual LNAPL Layer	> .25 in. (.64 cm)
Suitable Types of LNAPL	Gasoline, diesel, jet fuels, kerosene, #2 - #5 fuel oils,
**	light weight motor oil and hydraulic fluid
Materials	Brass, Tygon [®] , stainless steel, Viton [®] , Teflon [®]
Fitting Type	Quick-connect or barbs
Hose or Tubing	Both are available
Tygon is a registered trademark of Saint Gobain - Nort	on. Viton is registered trademark of DuPont Dow Elastomers.
Teflon is a registered trademark of DuPont	°
* gpd = gallons per day, Lpd = liters per day	
	Characterize Your Specific Site
	The QED Test Kit enables you to measure the
	density and viscosity of your actual floating
	hydrocarbon layer. This FREE, do-it-yourself kit
	comes complete with simple, illustrated
instructions. Once you have rea	corded the results of your hydrocarbon test,
-	
	be able to provide expert technical assistance in
system design and specificatio	n.

23

Pulse Pump[®] System

Cleanup well conditions can be downright hostile: powerful solvents, strong acids, caustic bases, corrosive chlorides. That's why QED makes the Pulse Pump[®] series (our basic gas displacement pumps) in a variety of proven materials that won't just survive, but will deliver years of trouble-free performance.

Every Pulse Pump model has only two moving parts downwell: high-clearance, self-cleaning ball check valves. This simplicity keeps them working when high solids, viscosity, or chemical attack cause other pumps to clog or break down. An external controller is required to control the alternating pressurization and venting cycles for the pump.

The Pulse Pump design is especially suited for sinking hydrocarbons (DNAPL) recovery, which is often complicated by high viscosity and/or extremely aggressive solvents. Intrinsically safe Pulse Pump systems are fast and easy to install, with no electrical connections at the wellhead.

Flow optimization is simple too; rugged, dependable pumps and controllers (the solar/AC powered C100M and the all-pneumatic L360) deliver reliable operation without needing frequent attention or repair.

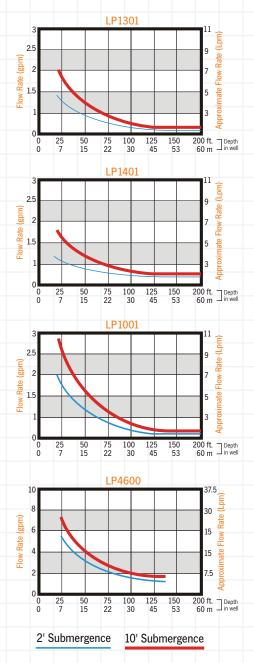
Even in the harshest environments, they just keep working – in the most demanding ground water cleanup, leachate collection, and sinking layer recovery applications.

Warranty

Pulse Pumps are warranted for one (1) year.



Note on flow curves: 100 psi (700 kPa) drive air supplied for all pumps.



Advantages

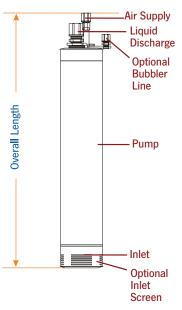
- 1. Only 2 moving parts downwell for reliable operation even in high solids and the thickest liquids.
- 2. Ultimate resistance to chemical attack. Durable materials and simple, rugged construction.
- 3. Economical, low-maintenance performance in sinking layer recovery and other tough applications.
- 4. Easy-to-use digital control of pump discharge and refill cycles.



2" Pulse Pump

Specifications

Pulse Pump[®] System



Model No.	Pulse Pump 2 in. LP1301	LP 1401	Pulse Pump 4 in. LP1001	LP 4600
Pump Type	Pneumatic	Pneumatic	Pneumatic	Pneumatic
	Displacement	Displacement	Displacement	Displacement
Inlet	Bottom*	Bottom*	Bottom*	Bottom*
OD	1.66 in. (42 mm)	1.25 in. (32 mm)	2.88 in. (73 mm)	2.88 in. (73 mm)
Length	20 in. (51 cm)	20 in. (51 cm)	15.5 in. (39.4 cm)	49.5 in. (126 cm)
Weight	2 lbs. (.9 kg)	1.5 lbs. (.7 kg)	3 lbs. (1.4 kg)	8 lbs. (3.6 kg)
Materials	Stainless steel, PTFE	Brass	PVC	PVC
Fittings: Type / Materials	Compression / SS	Barb / Brass	Compression / Nylon	Barb / Nylon
Sizes: Liquid Discharge	1/2 in. (13 mm)	1/2 in. (13 mm)	3/4 in. (19 mm)	3/4 in. (19 mm)
Air Supply	3/8 in. (9 mm)	3/8 in. (9 mm)	1/2 in. (13 mm)	1/2 in. (13 mm)
Pump Stroke	.09 gal. (350 mL)	.08 gal. (300 mL)	.17 gal. (650 mL)	.53 gal. (2,000 mL)
Operating Pressure Range	40-100 psi	40-100 psi	40-100 psi	40-100 psi
	(275-700 kPa)	(275-700 kPa)	(275-700 kPa)	(275-700 kPa)
Maximum Depth	230 ft. (70 m)	230 ft. (70 m)	230 ft. (70 m)	230 ft. (70 m)
* * * Maximum Flow Rate	2 gpm (7.5 Lpm)	1.8 gpm (6.8 Lpm)	3 gpm (11.4 Lpm)	7.5 gpm (28 Lpm)
	2,880 gpd (10,900 Lpd)	2,592 gpd (9,810 Lpd)	4,320 gpd (16,350 Lpd)	10,800 gpd (40,880 Lp
Minimum Submergence	< 1 ft. (< 30 cm)	< 1 ft. (< 30 cm)	< 1 ft. (< 30 cm)	< 1 ft. (< 30 cm)
Density of Pumped Liquid	Any	Any	Any	Any
Cap Sizes	2, 4, 5, 6, and 8 in.**	2, 4, 5, 6, and 8 in.**	4, 5, 6, and 8 in.**	2, 4, 5, 6, and 8 in.**
	(50, 100, 125,	(50, 100, 125,	(100, 125, 150	(100, 125, 150
	150 and 200 mm)	150 and 200 mm)	and 200 mm)	and 200 mm)

* Top Inlet Can also available.

** Other sizes available by special order.

*** gpm = gallons per minute, gpd = gallons per day, Lpm = liters per minute, Lpd = liters per day

C100M Pump Controller

The C100M Digital Controller is solar-powered



and provides advanced operational capabilities at an economical price. Easy-to-use digital control of pump discharge and refill cycles and programmed OFF times make it convenient to optimize LNAPL recovery to match site conditions.

L360 Controller

The L360 Cycle Controller provides rugged, all-pneumatic control of pump cycle times for



the Programmable Genie and Pulse Pump. The L360 is especially suited to sites where no electronics are allowed, or where pump cycle rates exceed the limits of the C100M in solar mode. The L370 LevelMate can be used with the L360 to shut off the system when the well level drops below the set point.

Eliminator[™] Pump System

The Eliminator[™] is a high capacity bladder pump designed for DNAPL removal in 2" (50 mm) and 4" (100 mm) wells. The Eliminator is also used to handle viscous contaminants, such as crude oil.

The Eliminator uses a bladder of PTFE or elastomer to isolate the pump air supply from the pumped liquid. As a result, there is no contact between the drive air and the contaminated fluids inside the bladder and, therefore, no emissions of potentially contaminated air.

Eliminator pumps provide reliable bottom-inlet pumping. A wide range of accessories are available, including "roving" well caps to allow accurate pump inlet positioning, and bladder replacement kits for easy field maintenance.

The Eliminator is powered by compressed air and requires an external timer-based controller to control the air cycling ON and OFF to the bladder pump. Controller options include the solar/AC powered C100M and the all-pneumatic L360.

When the bladder is squeezed from the outside by the compressed air, fluid within the bladder is forced out through a check valve at the top of the pump. Then, when the air pressure around the bladder is exhausted, the bladder expands resuming its original shape. This pulls fluid into the bladder through the bottom inlet.

Warranty

Eliminator pumps are warranted for one (1) year.

- 1. 100% air-powered operation.
- 2. No contact between drive air and contaminated fluids.
- 3. Available for 2" (50 mm) and 4" (100 mm) wells or larger.



Eliminator[™] Pump System



creen C100M Pump

Controller The C100M Digital Controller is solar-powered



and provides advanced operational capabilities at an economical price. Easy-to-use digital control of pump discharge and refill cycles and programmed OFF times make it convenient to optimize LNAPL recovery to match site conditions.

L360 Controller

The L360 Cycle Controller provides rugged, all-pneumatic control of pump cycle times for



the Programmable Genie and Pulse Pump. The L360 is especially suited to sites where no electronics are allowed, or where pump cycle rates exceed the limits of the C100M in solar mode. The L370 LevelMate can be used with the L360 to shut off the system when the well level drops below the set point.

AutoPump[®] System




Some remediation sites with very thick free product layers or other special conditions may be best served with a higher flow, non-selective top inlet pump. The top inlet AutoPump[®] is a simple, safe and reliable pump for achieving flow rates as high as 7 gpm with just 6" of fluid over the pump inlet. Its air-powered operation is safe and dependable under conditions that challenge other types of pumps. Because it is automatic with low level shutoff built in, no separate level control sensors or controls are needed – just connect the AutoPump to a compressed air source. The AutoPump was the first air-powered automatic pump, introduced over 25 years ago and improved through experience. Call QED for more information on which AutoPump model is best suited for your application.

Warranty

AP4+ AutoPumps are warranted for five (5) years:100% materials and workmanship.AP2 AutoPumps are warranted for one (1) year.

- 1. Air-powered pump operation for safety and durability.
- 2. Top or bottom inlet position.
- 3. Materials of construction matched to site conditions.
- 4. High clearance fluid pathways.
- 5. A simple yet rugged operating mechanism.
- 6. Pump length to match water column and meet drawdown requirements.

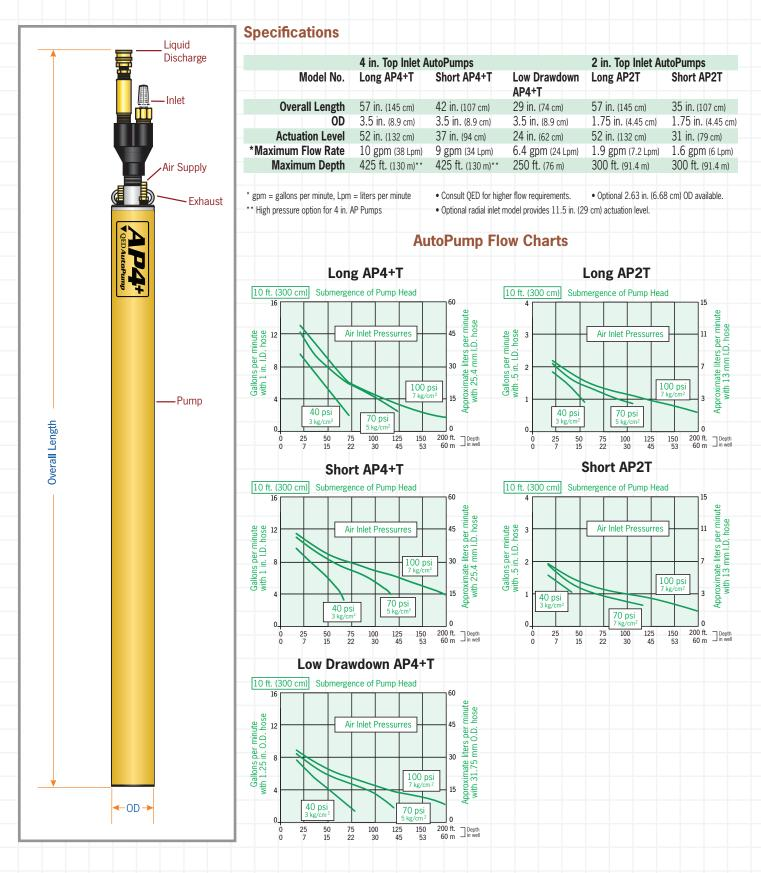






Total Fluids Removal Systems

AutoPump[®] System



Vapor Extraction Systems

AutoTracker[™] Vacuum Extraction Inlet

The AutoTracker[™] (U.S. Patent No. 6,520,259) Floating Extraction Inlet optimizes dual-phase extraction and bio-slurping system performance by assuring proper air-to-water ratios even as water levels change.

Groundwater fluctuations can cause severe disruptions for dual-phase extraction systems using a fixed entrainment drop pipe, or "stinger tube".

When the water table falls below the elevation of a fixed extraction inlet, groundwater recovery ceases and treatment efficiency decreases. When the water level rises above the end of a fixed inlet, vapor recovery becomes impossible. AutoTracker Floating Extraction Inlets eliminate these common causes of system shutdowns and missed recovery goals. Startup and restarts are also easier with the AutoTracker.

Warranty

AutoTracker is warranted for one (1) year.

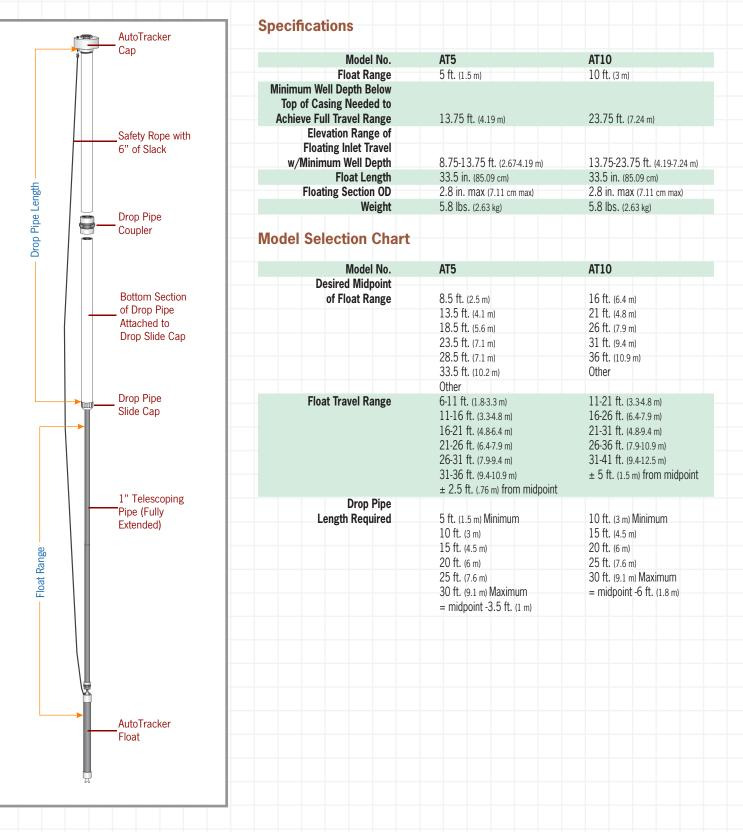
- 1. Maintains air and liquid flow balance to reduce O&M costs and clean up sites faster.
- 2. Easier system startup and restart.
- 3. No need for precise inlet positioning.





Vapor Extraction Systems

AutoTracker[™] Vacuum Extraction Inlet



Digital Controller



QED offers pneumatic and electronic control options to match project needs for pacing the pumping rate of free product or DNAPL and shutting down the pump when the collection tank is full. All QED controls and equipment are performance tested before shipping – your assurance of trouble-free operation.

C100M Pump Controller

The C100M Digital Controller can be used to set pump refill and discharge cycle times and variable "off" times for the Programmable Genie[®], Pulse Pump[®] and Eliminator[™]. The C100M is solar-powered, with unique power-saving circuit design and a 10-day battery backup to allow operation even in northern region winter conditions. It is rated as intrinsically safe in solar mode. An AC power adapter is also included for site conditions which prevent solar charging. The C100M provides easy-to-use digital control of pump discharge and refill cycles. Its programmable OFF time settings make it convenient to adjust daily pumping rates so that maximum LNAPL flow through the soil can be maintained, to enhance long-term recovery rates. Optional level switches for the C100M provide an economical means for system shutdown when the collection tank is full and/or the well level drops too low.

Specifications

Control Type	Solar/Electrical/Pneumatic
Dimensions	W - 3.5 in. (8.9 cm)
	H - 3.65 in. (9.3 cm)
	D - 3.5 in. (8.9 cm)
Weight	3 lbs. (1.4 kg)
Enclosure Type	Fiber reinforced thermoplastic NEMA 4X and UL 508
Power	SOLAR: Shatterproof solar panel on enclosure top with backup battery pack
	with 10-day reserve capacity. CSA* compliance, intrisically safe, class 1,
	division 1, group C & D 110 VAC**: Power converter plugs into standard
	110 VAC outlet and supplies 3 VDC (300 milliamp) to connector plug in
	enclosure bottom.
Operating Temperature	-20 °F to 150 °F (-28.9 °C to 65.6 °C)
Display	TYPE: LCD display with 16 character alphanumeric, temperature
Display	
	compensated contrast, and power OFF control.
	WINDOW: Non-glare, double hardened optical acrylic.
Pneumatic Control	TYPE: Latching solenoid with dual port manifold.
	FITTING: Female 1/4-18 in. NPT brass with nickel plating.
	PRESSURE: 125 psi (8.625 bar) maximum.
Flow Capacity	Sufficient for single Genie.
	Contact QED for other requirements

VOED[®]

* C100M is rated CSA intrinsically safe when used in solar mode only.

** C100M is NOT rated CSA intrinsically safe when used with 110 VAC power converter.

Pneumatic Controllers



L360 Pulse Sender Pneumatic Controller



Pneumatic Pump Controls

The L360 Pulse Sender cycle controller provides rugged, all-pneumatic control of pump cycle times for the Programmable Genie[®], Pulse Pump[®] and Eliminator[™]. The L360 is especially suited to sites where no electronics are allowed, or where pump cycle rates exceed the limits of the C100M in solar mode. The L370 LevelMate provides on/off level control and can be used with the L360 to shut off the system when the well level drops below the set point.

Pump Controller Specifications

Model No.	L360 Pulse Sender	L370 Level Mate
Dimensions	W - 6.06 in. (15.4 cm) H - 4.2 in. (10.7 cm) D - 7 in. (17.8 cm)	W - 6.06 in. (15.4 cm) H - 4.2 in. (10.7 cm) D - 5.25 in. (13.3 cm)
Weight	6 lbs. (2.7 kg)	4 lbs. (1.8 kg)
Operating Pressure	40-100 psi (275-700 kPa)	40-100 psi (275-700 kPa)
ximum Free Air Flow	7 scfm (12 m ³ /h)	N/A
Features	Provides alternating, timed pressure and exhaust cycles. Reliable "poppet" timers and air power valving. High-accuracy, low-drift, 360° pneumatic timers. Locking regulator ring, cycle counter tap for easy counter installation, and high flow air valve.	Multi-well level control, corrosion resistant level sensor valve. Efficient external orifice/filter module. 3-6 in. (7.5-15 cm) ON/OFF range.

AIR REQUIREMENTS: For best results with all controllers, 2-3 scfm (3.4-5.1 m³/h) per Pulse Pump and 1-2 scfm (1.7-3.4 m³/h) per Eliminator at 100 psi (700 kPa) of clean, dry air supply is required. 10 micron filtration, <10 ppm oil, dew point 20 °F (11 °c) below minimum operating temperature. Maximum total system discharge head is 230 ft. (70 m) of water.

Wall mount shutoff

Tank Full Shutoffs

Maxim

For the ultimate in safety and reliability, QED offers premium, all-pneumatic tank full shutoff controls in wall-mount (301425) and tank-mount (301426) versions. Both of these fieldproven controls use fail-safe and redundant mechanisms to ensure that the pumping system is reliably switched off when the LNAPL or DNAPL collection tank is full.

Tank Full Shutoff Specifications

Model No.	Wall-Mount 301425	Tank-Mount 301426	
Control Type	Pneumatic	Pneumatic	
Dimensions	W - 15 in. (38.1 cm)	W - 5 in. (12.7 cm)	
	H - 16 in. (40.6 cm)	H - 13 in. (33 cm)	
	D - 11 in. (27.9 cm)	D - 5 in. (12.7 cm)	
Shipping Weight	40 lbs. (18.1 kg)	18 lbs. (8.2 kg)	

P.O. Box 3726 Ann Arbor, MI 48106 USA 800-624-2026 F 734-995-1170 info@qedenv.com www.qedenv.com

Tank mount shutoff

Well Caps



Hundreds of wellhead cap and flange combinations are available from QED on a standard and custom basis to fit site needs and ease installation and service. Common features include quick-connect fittings, sealing versions for use with vacuum extraction, well access ports for level or other uses, and means for adjusting the pump level. Our cap assemblies are based on our 20 years of experience and thousands of installations; call QED for more detailed information and guidance on the best cap choice for your project.

Advantages

1. Easy assembly with leak-tight connections.

2. Unmatched range of connector fittings to make installation and maintenance easier and more efficient.

Specifications

Wellhead Assembly	Description	Fitting Types (hoses and tubing)	Fitting Materials	Well Diameter
Open-Hole Cap	Non-sealing cap with open pass-through holes allows easy pump height adjustment with support	No fittings	N/A	2, 4, 6, in. custom (50, 100, 150 mm)
Slip	rope/cable. Non-sealing cap with fitting for connection to air supply and liquid discharge lines.	Barbs, quick-connects, compression fittings	Brass, stainless steel, poly	2, 4, 6, in. custom (50, 100, 150 mm)
Vacuum Seal	Sealing cap with fittings for connection to air supply and liquid discharge lines	Barbs, quick-connects, compression fittings	Brass, stainless steel, poly	2, 4, 6, in. custom (50, 100, 150 mm)
Flange	Sealing flange with fittings for connection to air supply and liquid discharge lines	Barbs, quick-connects, compression fittings	Brass, stainless steel, poly	Custom



Hose and Tubing



QED offers both nylon tubing and nitrile hose depending on site conditions and user preference. We also can supply a variety of other materials of construction for tubing and hose to match extreme fluid chemistry or temperatures that may be encountered at challenging sites.

The UV-protected nylon tubing QED supplies is Grade 12 and offers superior chemical resistance to most compounds, as well as being resistant to cracking and swelling when exposed to direct sunlight. The light-weight nylon tubing fits the variety of QED connections at the wellhead, surface and down well. The standard sizes available are 1/4" OD, 3/8" OD, 1/2" OD, 5/8" OD, 3/4" OD, 1" OD and 1-1/4" OD.

QED's nitrile hose is very user friendly. The color-coded hose is easy to handle, bend and coil, and fits all QED connections at the wellhead, surface and down well. The standard sizes available are 1/4" ID, 3/8" ID, 1/2" ID, 5/8" ID, 3/4" ID and 1" ID.

- 1. All dimensions of tubes, hoses and fittings are carefully designed and controlled to ensure high flow capacity, easy assembly, high pullout strength and leak-tight connections.
- 2. Unmatched range of connector fitting options to make installation and maintenance easier and more efficient.
- 3. QED offers a variety of materials of construction for both tubing and hose to meet the extremes of fluid chemistry and temperature.

Yellow Jacket Interface Meter



IS100 YellowJacket Interface Meter

The Yellow Jacket Oil/Water Interface Meter is loaded with features to make it easier to use and more productive under real field conditions. Certified Intrinsically safe, the Yellow Jacket is used to measure the thickness of floating or sinking hydrocarbons in groundwater accurately, safely, and reliably. The easy-to-read heavy duty Kynar jacketed tape is accurate to 1/100 of a foot with printing beneath the jacketing to eliminate the possibility of the graduations wearing off. The Yellow Jacket has modular electronics and an easy-to-replace probe. The unit is powered by a single 9-volt battery and comes standard with a carrying case and cleaning kit.

Warranty

Yellow Jacket interface meters have a limited 10-year warranty.

Advantages

- 1. Certified intrinsically safe to CSA and ANSI/UL standards.
- 2. Environmentally protected encapsulated circuit for durability on an easily removable modular electronic panel.
- 3. Easy field changeable probe.
- 4. Slim stainless steel probe with a non-removable .75" probe protector.
- 5. Probe holder, tape guide, cleaning kit, and carrying case included.
- 6. Heavy duty tape with a breaking load of over 300 pounds.

Specifications

Model No.	IS100	IS100M
Dimensions	W - 13.5 in. (34 cm)	W - 13.5 in. (34 cm)
	H - 10 in. (25 cm)	H - 10 in. (25 cm)
	D - 8 in. (20 cm)	D - 8 in. (20 cm)
Overall Weight	8 lbs. (3.3 kg) less case	8 lbs. (3.3 kg) less case
Power Supply	9-volt rectangular battery	9-volt rectangular battery
Probe Dimesions	.75" (19 mm) diameter	.75" (19 mm) diameter
Sensor Type	Optical and electrical conductance	Optical and electrical conductance
Accuracy	1/100 ft. (3 mm), repeatable	1 millimeter, repeatable
Tape Length	100 ft. (30.5 m)	30 m (97.8 ft.)
Tape Calibration	1/100 ft. (3 mm) increments	1 millimeter increments
Wetted Materials	Stainless steel, Kynar [®] , Viton [®] , and engineered plastics	Stainless steel, Kynar [®] , Viton [®] , and engineered plastics
Tape Breaking Load	300 lbs. (136 kg)	300 lbs. (136 kg)
Accessories Included	Probe holder, tape guide, cleaning kit, and carrying case	Probe holder, tape guide, cleaning kit, and carrying case

Kynar is a registered trademark of Arkema Inc. Viton is a registered trademark of DuPont Dow Elastomers.



														N	ote	es	

	_																	_
No)te	20																
																		_
																		_
																		_
																		_
																		_
																		_
																		_
																		_
																		_
																		-
																		_
																		_
																		_
																		_
														Innovetive En	OF	D.		
	38												 	v Innovetive En	wironmentel	Products		
	50																	

Application Data Sheet

39

Environmental Systems		S	Site Inf	orma	ation	Forr
. Box 3726 * Ann Arbor, MI * 48106-3726 * USA 00-624-2026 * FAX (734) 995-1170 * info@qedenv.com * www.qedenv.cc	om	G	ED USE ONLY		y's Date Number Number	
CUSTOMER INFORMATIO	N		SITE		ΓΙΟΝ	
Name: Title:		Site Name:				
company:		Project Ref:				
Address:		Company:				
		Address:				
Email:						
Phone: FAX:		Phone:			FAX:	
SENSORS REQUIRED			APPLICATIO	N TYPE		
Tank-Full Shut-Off Fluid Level	🛄 Total Flu	lids	🔲 Dual Pump		Condensate	
High-Water Shut-Off Dump Cycle Counter	🖵 DNAPL		🔲 LNAPL		Leachate	
	APPLICATION	DESCRIPTI	ON			
Pumping Objectives (attach additional information and di	iagrams).					
Properties of pumped fluids – contaminants/biologicals/visco	osity/concentrations/	pH/temperature	/specific gravity/TDS	6/density (attac	h additional infor	mation).
Please attach sketch of site, well and equipment layo	out					
	WELL	DATA				
€ — E — → 1	WELL IDEN	TIFICATION	INUMBER			
$ \leftarrow A \rightarrow \dot{P}$	A Well casing C					
—————————————————————————————————————	B Well casing I					
	C Well casing I					
	Well casing to		/ vault casing			
	E Vault Dimensi	ions				
	F Vault Depth					
	G Depth to botto					
1 L H	H Depth to top of					
K	Screen length	ו				
	J Sump depth					
	K Depth to stati					
	L Depth to top of					
	M LNAPL thickn					
G G	N DNAPL thickr	• •	nt)			
	Desired fluid	pumping rate				
	Final drawdov					
Water	LNAPL remov		,			
	Water / Leach					
like c→l	DNAPL remov	• •				
		water table	fluctuation			
	Maximum dai					
	Casing Mater	ials				
	Casing Mater Well angle off	ials f vertical (% o	r degrees)			
	Casing Mater Well angle off Exhausting in	ials f vertical (% o iside or outsid	r degrees) le the well			
	Casing Mater Well angle off Exhausting in Well under va	ials f vertical (% o iside or outsid acuum (Hg or	r degrees) le the well			

The information provided on this form will be kept confidential by QED.

QED Pumping Technologies

Free Product Recovery Systems

Genie® Systems

The Genie systems use a high-suction pump to draw in free product through a floating inlet that tracks changes in liquid level in the well.

Pump - The air-powered Genie pump's special, highrebound bladder creates high suction to more reliably draw in fluids, even when debris or high viscosities are present. The pump discharges fluid when the bladder is pressurized, and draws in fluid when the pump enters the vent cycle and the special bladder rebounds. The bladder prevents the drive air from contacting the pumped fluid.

Floating inlet types - The SPG inlet float is buoyant in water and sinks in hydrocarbon to keep its inlet ports above water. Multiple, selectable inlet ports allow fine-tuning of the floating layer thickness that can be achieved. The SOS inlet uses a hydrophobic screen to avoid taking in water.

Control options - The basic controls alternate pressur-

izing and venting of the Genie pump bladder automatically, while programmable controls allow setting system "OFF" periods to match the recovery rate of hydrocarbons into the well.

Passive Skimmers

Passive skimmers use floating inlets coupled to a simple downwell collection chamber. The passive skimmer is raised to the surface to be emptied, then lowered back into the well for another fill cycle.

AutoSkimmer®

The AutoSkimmer combines a floating inlet with the air-powered automatic AutoPump®, which cycles only when the pump fills with liquid. No external controller is needed. When the floating laver has been substantially removed from the well, the AutoSkimmer can then be converted to a top fill, total fluids pump for extraction of contaminated water.



Check Bal

Seated

Total Fluids/Vapor Extraction

AutoPump[®]

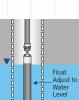
The AutoPump is an air-powered, automatic pump for total fluids. An internal float operates an air control valve inside the pump, applying compressed drive air to the pump chamber when it fills and raises the float, and venting the pump chamber when it is emptied and the float falls. This automatic

cycling applies compressed air efficiently, only when needed, and the pump shuts itself off if the liquid level falls in the well.

Refill Cycle

AutoTracker[™]

The AutoTracker is a floating, high performance inlet that replaces traditional "stinger" tubes or pipes in vacuum extraction systems. The floating action allows the extraction system to operate more consistently and efficiently when liquid levels change in the well.





Pulse Pump®

Top Inlet Ports

Variable Side Inle Ports

Hydrephobic InnernScreen

Top Inlet Ports

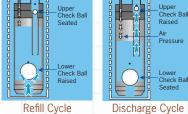
Variable Side Inle Ports

Upper Check Ball

SPG Float

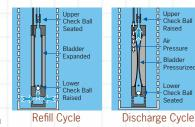
SOS Float

The Pulse Pump is a simple, gas displacement pump with just two moving parts in the fluid - the inlet and outlet check balls. An external, surface-mounted controller alternately pressurizes the pump chamber to discharge the contents to the surface, then vents the pump body to allow it to refill again by hydrostatic pressure.



Eliminator[®] The Eliminator is a heavy-duty

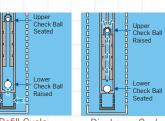
bladder pump with just three moving parts - the bladder and the inlet and outlet check balls. An external, surface-mounted controller alternately pressurizes the pump chamber to discharge the contents to the surface, then



vents the pump body to allow it to refill again by hydrostatic pressure. The bladder prevents any contact of the drive air with the pumped fluid.

Iron Horse[®]

The Iron Horse is a downwell piston pump driven by a wellhead airpowered driver. Piston pumps are capable of handling viscous fluids and have no contact between the drive air and the pumped fluid.



Refill Cycle

Discharge Cycle

Lower Check Bal Raised đ Lower Check Ball Seated **Discharge** Cycle

ĥ

The World Leader in Air-powered Pumps

Remediation and Landfill Pumping

QED pumps and systems for landfill leachate and condensate, and groundwater remediation have been recognized worldwide for their superior guality and reliability for over two decades. From small municipal facilities to large industrial and military sites, QED can supply the equipment and expertise.

- AutoPump® (Patent Pending) AP4+
- AutoPump® (Patent Pending) AP4 Ultra

Air Strippers/VOC Removal

Unique air stripper designs for removing volatile organic compounds (VOC) from groundwater and industrial process streams.

- Sliding Tray SS Air Strippers
- Stacking Poly Air Strippers



AutoPump® AP4

AutoPump[®] AP4 Ultra

E-Z Stacker[®] air stripper

Precision Quick-Change™ Orifice Plate Wellhead

& Patents Pending)

(U.S. Patent Number 8.800.597

EZStacke

E-Z Tray[®] air stripper (U.S. Patent Number 5,518,668)

LFG Products

OED has a full line of innovative Landfill Gas Products that includes:

- The Quick-Change[™] Orifice Plate Wellhead (U.S. Patent Number 8,800,597 & Patents Pending), which makes plate exchanges as easy 1, 2, 3.
- The Fine Tune[™] Control Valve (U.S. Patent Number 8,800,597) that allows for precise adjustment of gas flow from a well.
- The Stabilizer[™] Well Cap that helps align and stabilize the entire wellhead.
- Solarguard[™] (Solarguard[™] trademarks are trademarks of Kurivama of America. Inc.) UV-protected Flex Hose.
- Easy Level[™] (U.S. Patent Number 8,756,991) Liquid Level Indicator, Easy Bolt[™] Flange Clamps, and Easy Fittings[™] Quick-release Connectors.

Free Product Recovery

The largest family of in-well skimmers and separators available in the industry. Flexible systems to match the recovery needs of your site.

- AutoGenieTM and Programmable Genie[®] skimmers
- AutoSkimmerTM pump systems

SOS[®] AutoGenie™ skimmer

SPG Programmable Genie[®] skimmer

AutoSkimmer™ pump system



Beyond the Basics...

Success with a free product recovery system involves more than just the basic hardware. QED's 20 years of specialized air-powered pumping experience on thousands of sites with a broad range of applications has built a strong base of expertise and problem solving capabilities. QED technical experts will work with you on identifying the relevant site information important to meeting your project objectives for free product or DNAPL recovery. The equipment will be selected to meet your site-specific application.

Accessories

- Downwell hose and tubing
- An array of connectors and fittings for ease of installation and service
- Mix of wellhead assemblies to meet specific site needs
- Fluid discharge and air supply components
- Tank full shut-off and other control and safety items
- Custom requirements

Call us at

800-624-2026

for prompt, expert assistance on your project needs. Or visit us on the web at

www.qedenv.com

The World Leader in Air-Powered Pumps

For Remediation, Landfills and Groundwater Sampling



2355 Bishop Circle West Dexter, MI 48130 USA

800-624-2026 T: 734-995-2547 F: 734-995-1170 info@qedenv.com www.qedenv.com 1670 Alvarado Street, Suite 5 San Leandro, California 94577 USA

800-537-1767 T: 510-346-0400 F: 510-346-0414 info@qedenv.com www.qedenv.com

CODE 2331 2/18