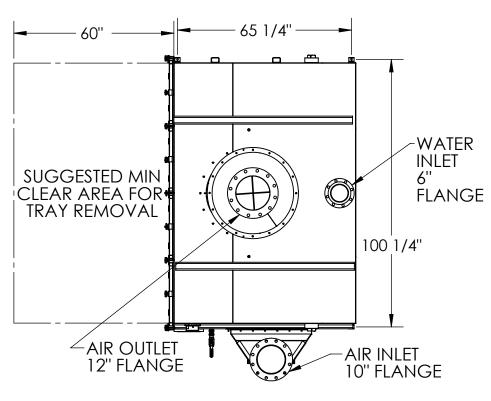
E-Z TRAY EZ-48HF

GENERAL SPECIFICATIONS

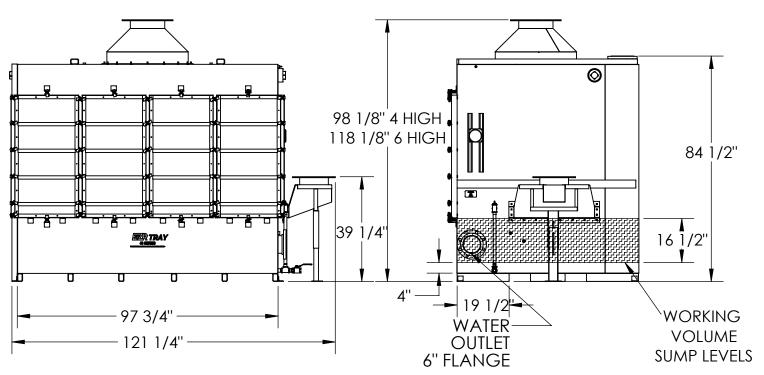
- -Max. flow rate: 500 GPM
- -Air flow: 2600 CFM
- -Sump working vol.: 602 GAL
- -Materials of construction:
- 304SS, polycarbonate door,

neoprene gaskets and

polyester felt.



PLAN VIEW



SIDE VIEW

FRONT VIEW

EZ-48HF (AIR STRIPPER ONLY)

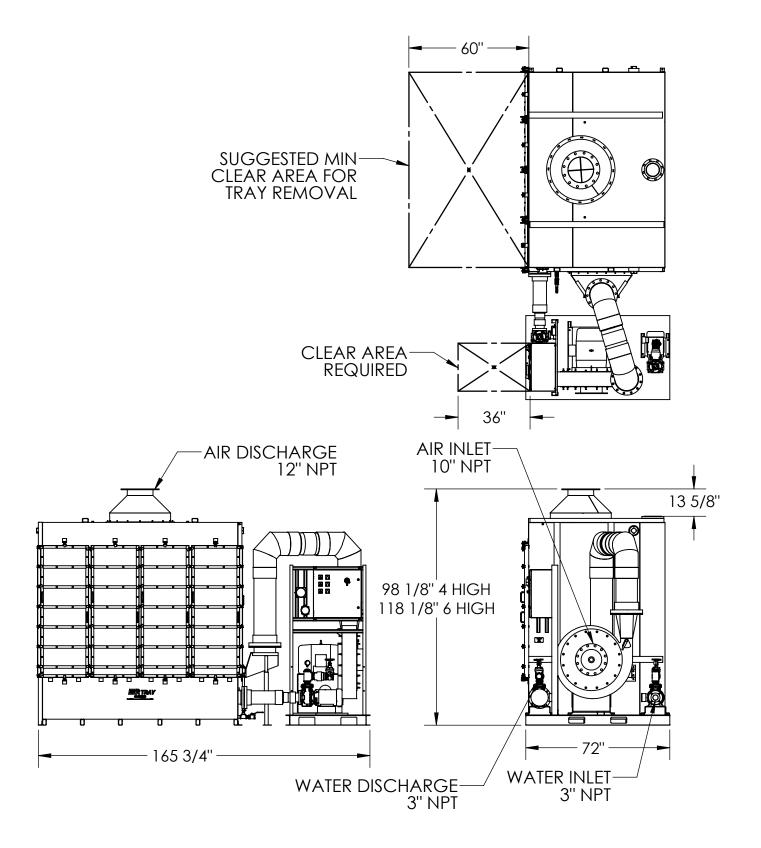
FOR MORE SPECIFICATIONS SCAN:

http://www.qedenv.com



NOT TO SCALE, NOT FOR CONSTRUCTION, FOR REFERENCE ONLY LICENSED UNDER PATENT # 10,272,356 B2 AND MORE U.S. AND NON U.S. PATENTS.

THE ACTUAL UNIT MAY LOOK DIFFERENT THAN SHOWN IF 6 HIGH UNIT.



NOT TO SCALE, NOT FOR CONSTRUCTION, FOR REFERENCE ONLY LICENSED UNDER PATENT # 10,272,356 B2 AND MORE U.S. AND NON U.S. PATENTS.
THE ACTUAL UNIT MAY LOOK DIFFERENT THAN SHOWN IF 6 HIGH UNIT.