



## **GEM5000 Steps to Discharge Battery Pack**

1. From main reading screen select middle soft-key for **Special Action** 



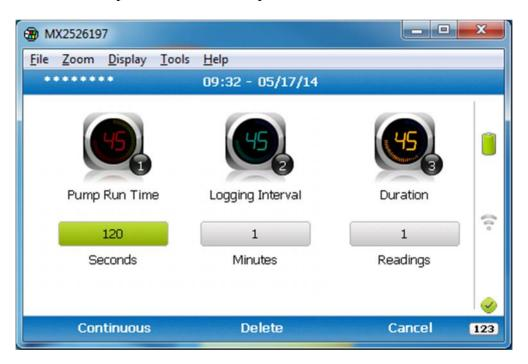
2. From the Special Action screen press key 6 for Start Logging



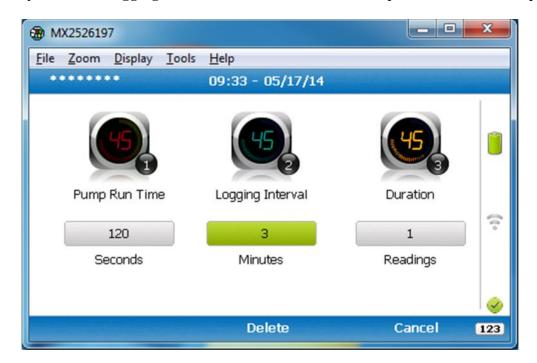
3. Press key 1 to enter **Pump Run Time** 



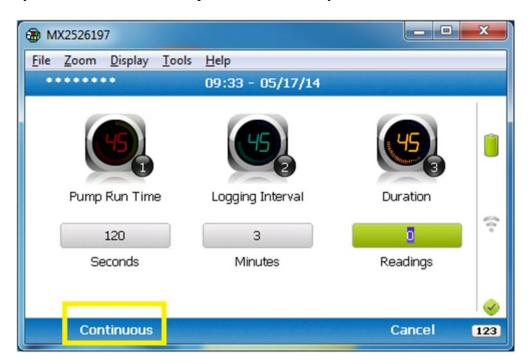
4. Enter 120 seconds end press Enter when complete



5. Press key 2 to enter **Logging Interval**, then enter 3 minutes and press Enter when complete



6. Press key 3 to enter **Duration** then press the left soft-key to select **Continuous** 



## 7. To start the process press the left soft-key to select **Start Logging**



At this point let the unit run until the battery discharges completely. Battery should take 3-4 hours to fully charge again.

For additional information please contact us.

Service Department 1-800-821-0496 Ext. 6141